


Installation instructions, accessories


Volvo Car Corporation Gothenburg, Sweden

Instruction No	Version	Part. No.
31316571	1.1	31290532, 31290536

Grille, front

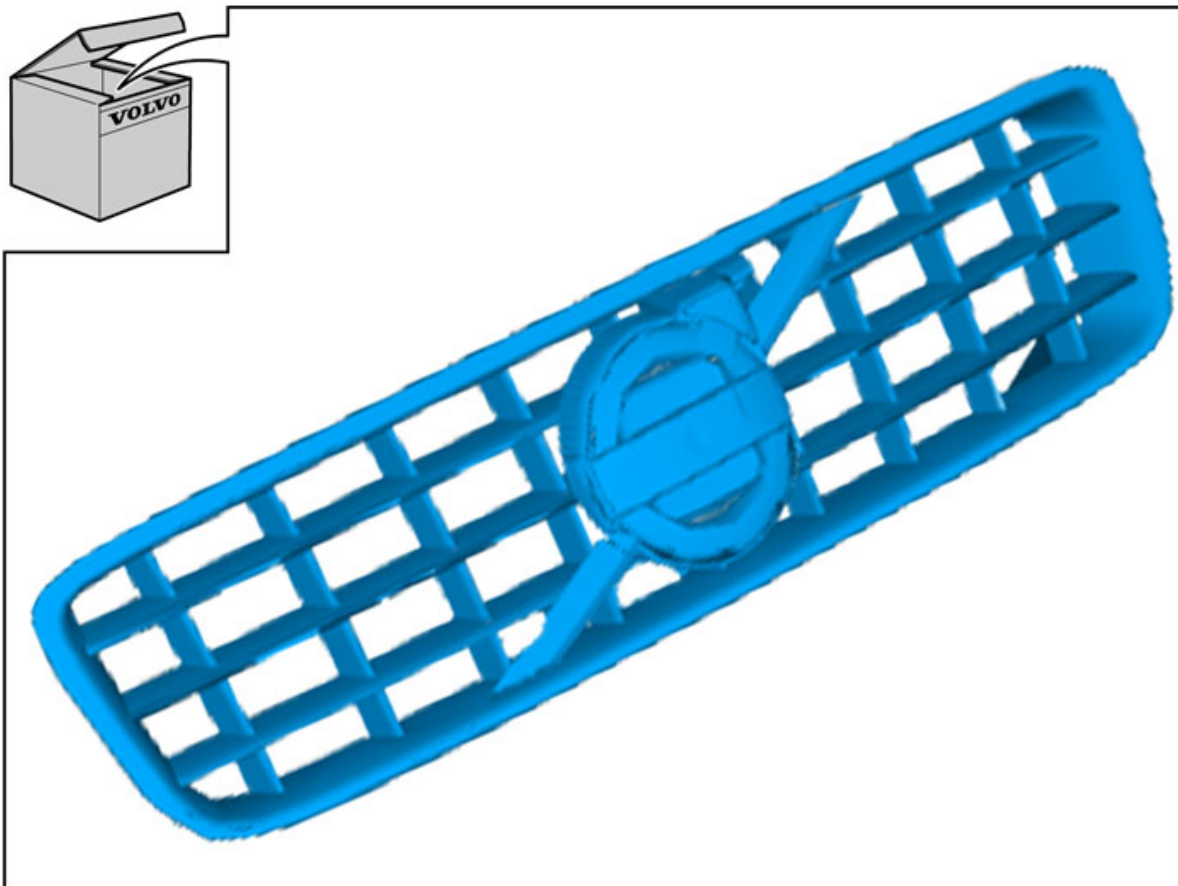


IMG-338492

Equipment
<div><p>VOLVO 9997390</p><p>IMG-338501</p></div>

Installation instructions, accessories

Volvo Car Corporation Gothenburg, Sweden



IMG-337576

Installation instructions, accessories

Volvo Car Corporation Gothenburg, Sweden

INTRODUCTION

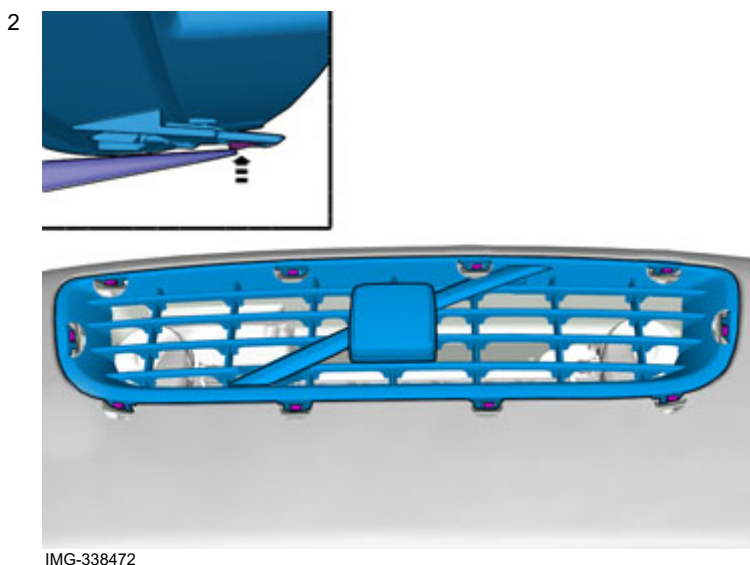

Read through all of the instructions before starting installation.

Notifications and warning texts are for your safety and to minimise the risk of something breaking during installation.

Ensure that all tools stated in the instructions are available before starting installation.

Certain steps in the instructions are only presented in the form of images. Explanatory text is also given for more complicated steps.

In the event of any problems with the instructions or the accessory, contact your local Volvo dealer.



Installation instructions, accessories

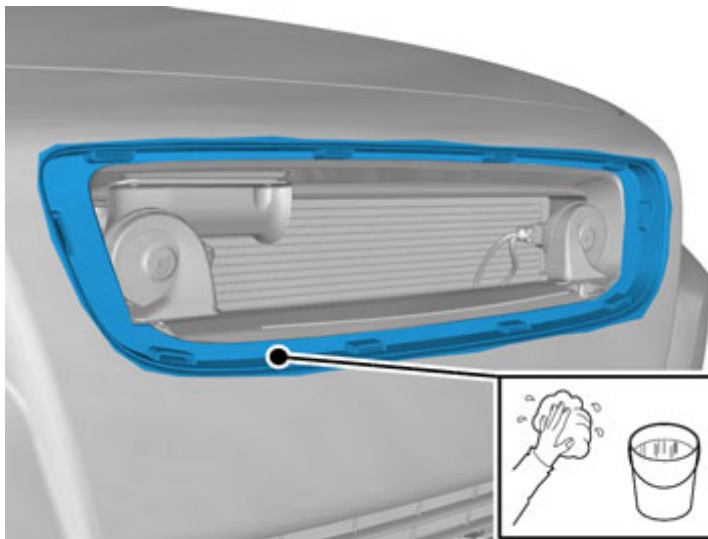
Volvo Car Corporation Gothenburg, Sweden

3



IMG-338476

4




IMG-338481

Installation instructions, accessories

Volvo Car Corporation Gothenburg, Sweden

5



Make sure that all hooks engage.

IMG-338486