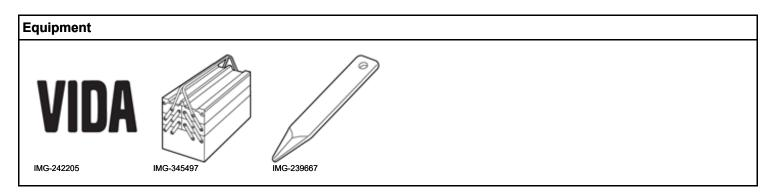
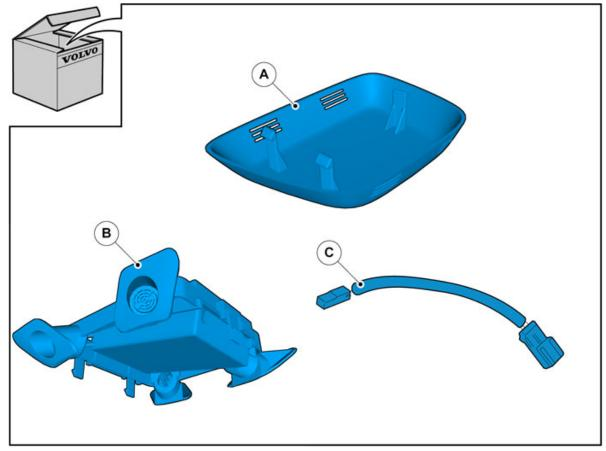
Volvo Car Corporation Gothenburg, Sweden

Instruction No 9487097 Version 1.0 Part. No.

9438248, 30659528, 39814110, 39814555

Alarm, movement sensor





IMG-358706

Volvo Car Corporation Gothenburg, Sweden

Information Read through all of the instructions before starting installation. Notifications and warning texts are for your safety and to minimise the risk of something breaking during installation. Ensure that all tools stated in the instructions are available before starting installation. Certain steps in the instructions are only presented in the form of images. Explanatory text is also given for more complicated steps. In the event of any problems with the instructions or the accessory, contact your local Volvo dealer. Conditions

2

Set the ignition key to position 0.



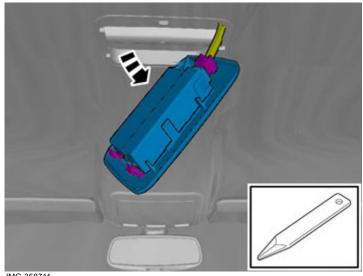
IMG-332193

Removal

Volvo Car Corporation Gothenburg, Sweden

3

The part is not to be reused.



IMG-358711

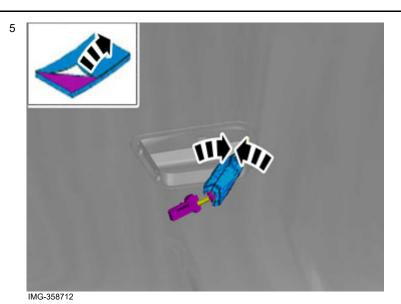
Accessory installation

4

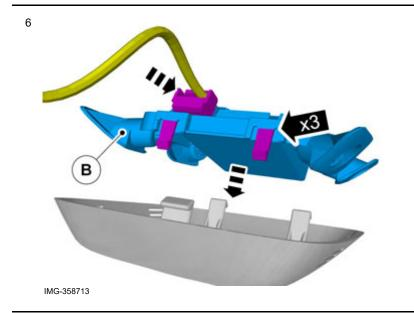
IMG-358715

Connect the cable harness.

Volvo Car Corporation Gothenburg, Sweden




Tear off the excess foam tape.

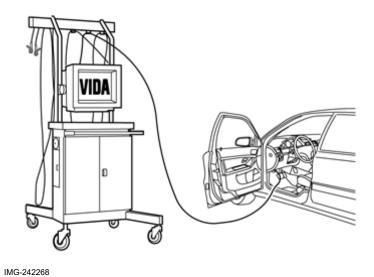


Connect the connector.

Volvo Car Corporation Gothenburg, Sweden







Download software (application) for the accessory's function according to the service information in VIDA. See VIDA or the accessories catalogue for software part number.